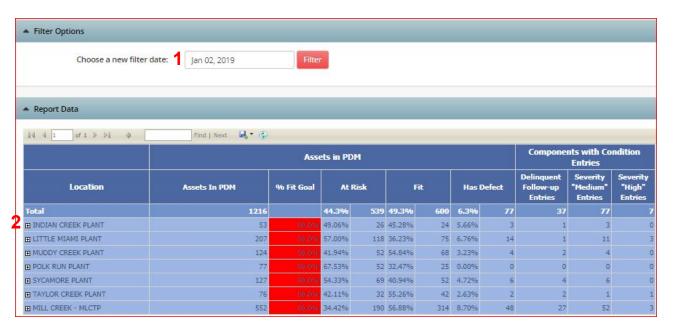




This report provides a status of 'fit for service', 'has a defect', or 'is at risk due to non-measurement' for assets with components on scheduled Condition Assessment Tasks or Process Parameter Routes



1 By default, the report shows the status of *Assets* as of today. If a different report date is needed, you may enter it here.

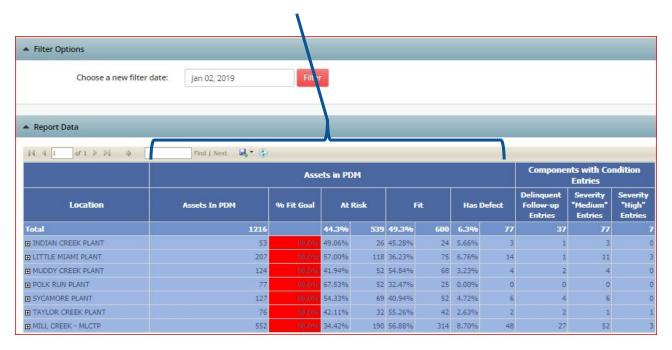
2By default, the report shows a row for each Unit. Clicking the + symbol by a *Unit* name will expand to show *Function*, then *Asset* levels





Columns are divided into two sections:

The first section is Assets in PDM



Assets in PDM - All Assets with at least one Component expected to be measured by condition monitoring or rounds logging

% Fit Goal - Fitness Goal set by your facility for this location

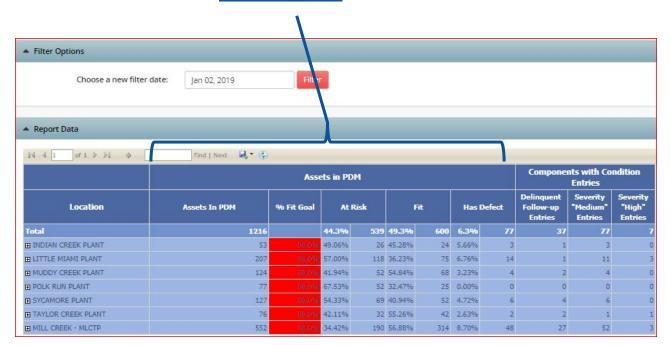
At Risk - number of Assets without a defect but with at least one Component overdue for measurement or last assessed as 'not measured'





Columns are divided into two sections:

The first section is Assets in PDM



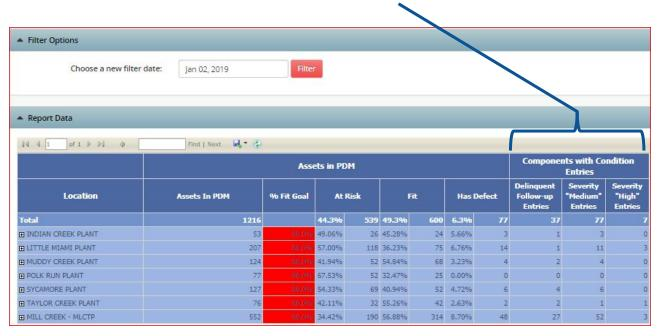
Fit - Number of *Assets* with all Components measured when expected and reported as 'no problem found'

Has Defect - Number of Assets with at least one Component having an open condition entry at severity level 2 or higher





The second section is Components with Condition Entries



Delinquent Follow-up Entries

- Number of *Asset Components* with condition entries open for more than 120 days

Severity [Level] Entries -

Number of Asset Components with condition entries at specific severity levels*

A table at the bottom of the page will provide definitions for these categories



Locating the Report



